Downloaded from www.studiestoday.com

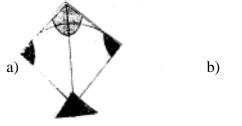
Name _____ (Class-VI) Roll No. _____ [Math SA-II]

Worksheet - 14

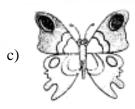
Class VI

Chapter - 13 (Symmetry)

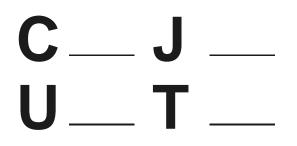
1. Draw line of symmetry for following figures ?







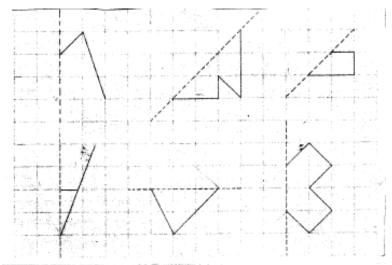
2. Draw mirror image of following words



3. Match the following :-

| | Figures | Line of Symmetry |
|----|----------------------|------------------|
| a) | Equilateral triangle | four |
| b) | Square | Many |
| c) | Circle | Three |

4. Draw other half of each figure to make it symmetrical. In each figure the dotted line is the line of symmetry.



Downloaded from www.studiestoday.com